# **Delaware Truck Parking Inventory**

This memo provides a brief overview of the Delaware Truck Parking Inventory, which includes the location and number of spaces at truck parking facilities in and surrounding<sup>1</sup> Delaware.

Delaware has 11 truck parking locations that offer a total of 328 truck parking spaces (Figure 1).<sup>2</sup> Among these truck parking locations, there are 9 private locations and 2 public locations. Private locations provide 76.8 percent of truck parking spaces in the state, while public facilities provide the remaining 23.2 percent of spaces. Classified among the public locations is the Biden Welcome Center, which is a publicly-owned, but privately-operated facility.

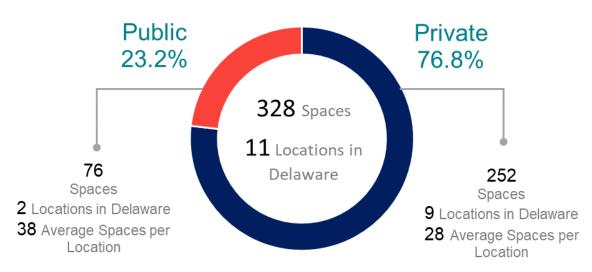


Figure 1: Total, Public, and Private Truck Parking Locations in Delaware

The following pages map truck parking locations in Delaware, or within approximately 20 miles of the Delaware border, classified by public and private location (Figure 2) and by number of truck parking spaces (Figure 3). As illustrated, several truck parking facilities are located in Delaware along US-13 running north-south and near I-95 extending across northern Delaware. A cluster of truck parking facilities is also located on I-295 in New Jersey, just across the Delaware Memorial Bridge.

Figure 4 provides further detail on each truck parking location mapped.

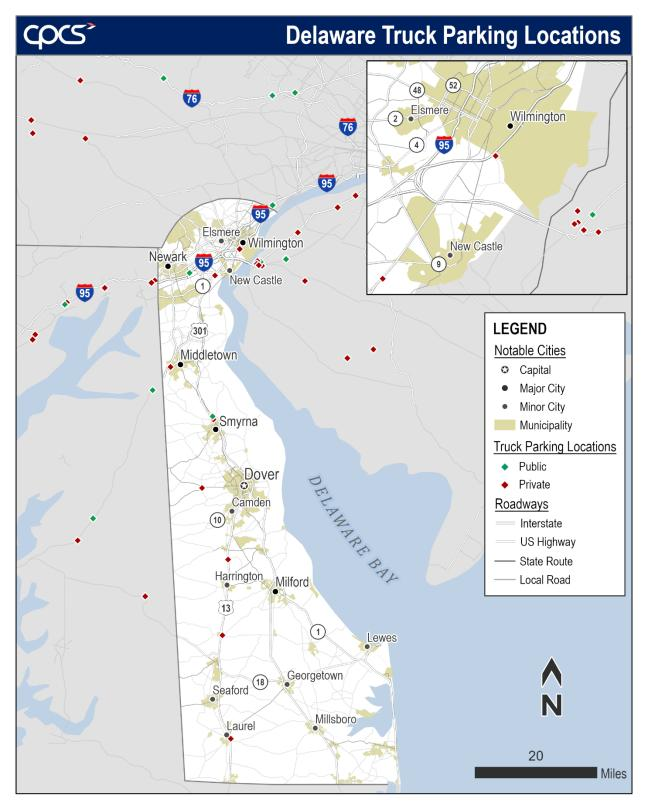
The truck parking inventory presented in this document will be used in the analysis underway using GPS data to identify the utilization of each facility as well as to support the identification of areas of undesignated overnight parking. These insights will then inform the identification of truck parking projects, policies, and partnerships in future technical memos.

<sup>&</sup>lt;sup>2</sup> The inventory was developed using publicly available data from FHWA's 2015 Jason's Law Report and data purchased from Trucker Path validated by the CPCS team using satellite imagery and desktop research.



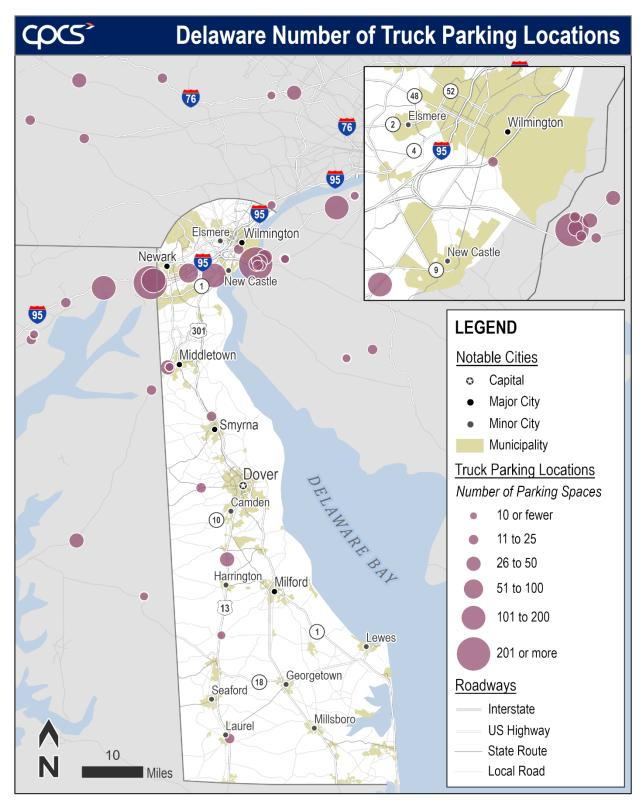


<sup>&</sup>lt;sup>1</sup> Truck parking locations included in the inventory are those located within Delaware or within approximately 20 miles of the Delaware border.



#### Figure 2: Public and Private Truck Parking Locations In and Surrounding Delaware





#### Figure 3: Truck Parking Locations In and Surrounding Delaware by Number of Spaces



Title	Public/ Private	Validated Parking Spaces	State	Latitude	Longitude
Wawa	Private	3	DE	39.316	-75.615
Smyrna Rest Area	Public	24	DE	39.323	-75.618
Biden Welcome Center	Public	52	DE	39.662	-75.691
Royal Farms	Private	5	DE	39.439	-75.747
Royal Farms	Private	10	DE	38.805	-75.584
Royal Farms	Private	15	DE	39.154	-75.648
Christiana Truck Stop	Private	20	DE	39.720	-75.538
Oasis Travel Plaza	Private	20	DE	38.561	-75.556
Shore Stop #288 - BP (paid parking)	Private	28	DE	38.985	-75.568
301 Plaza	Private	42	DE	39.438	-75.752
\$ Parking Delaware Truck Plaza	Private	109	DE	39.657	-75.613
Wawa	Private	9	MD	39.513	-76.161
Perryville Weigh Station	Public	56	MD	39.585	-76.072
US-301 Bay Country Rest Area	Public	32	MD	39.079	-75.978
Exxon	Private	10	MD	38.896	-75.818

## Figure 4: Delaware and Surrounding States Truck Parking Inventory



## **MEMO** > Delaware Truck Parking Inventory

Title	Public/ Private	Validated Parking Spaces	State	Latitude	Longitude
Aberdeen Sunoco	Private	19	MD	39.501	-76.169
Pilot Travel Center #290	Private	24	MD	39.589	-76.065
Trailway Truck Terminal	Private	30	MD	39.027	-76.024
Flying J Travel Center #784	Private	145	MD	39.625	-75.950
TA Elkton #19	Private	152	MD	39.644	-75.797
Flying J Travel Center #875	Private	222	MD	39.638	-75.808
SB Warwick Weigh Station	Public	23	MD	39.384	-75.801
Wawa	Private	5	NJ	39.847	-75.183
Wawa	Private	7	NJ	39.645	-75.338
Wawa	Private	6	NJ	39.462	-75.208
Wawa	Private	6	NJ	39.759	-75.360
Deepwater Welcome Center	Public	33	NJ	39.689	-75.474
John Fenwick Service Area 7006	Public	10	NJ	39.696	-75.396
Pilot Travel Center #253	Private	11	NJ	39.682	-75.479
Clara Barton Service Area	Public	11	NJ	39.698	-75.397
Major Auto Truck Plaza	Private	14	NJ	39.483	-75.128



## **MEMO** > Delaware Truck Parking Inventory

Title	Public/ Private	Validated Parking Spaces	State	Latitude	Longitude
Deepwater Truck Center	Private	15	NJ	39.691	-75.484
Lukoil Truck Stop	Private	16	NJ	39.681	-75.470
Sunoco Truck Stop Carneys Point	Private	40	NJ	39.685	-75.483
TA Paulsboro #218	Private	150	NJ	39.819	-75.239
Flying J Travel Center #688	Private	240	NJ	39.685	-75.486
Valley Forge Travel Plaza	Public	8	PA	40.083	-75.440
Rutter's #70	Private	8	PA	39.989	-76.177
Lancaster Travel Plaza	Private	18	PA	40.020	-76.182
Peter J. Camiel Service Plaza	Public	25	PA	40.122	-75.776
Conoco	Private	25	PA	39.978	-76.014
PA Turnpike King of Prussia Rest Area	Public	26	PA	40.090	-75.371
Martins Trailside Express PacPrd	Private	30	PA	40.115	-76.032
Pennsylvania Welcome Center Boothwyn	Public	8	PA	39.824	-75.438

